

BUSINESS PARTNERSHIPS IN ECOWAS SPACE

BUSINESS

09 -11 JUNE

2021

PRAIA

SANTIAGO ISLAND

CABO VERDE

BUSINESS FORUM

WhatsApp:+351 964 406 800 Skype: setimocontinente info@atlanticbusinessforum.com www.atlanticbusinessforum.com





BUSINESS Forum



09-11 JUNE

2021 PRAIA SANTIAGO ISLAND CABO VERDE



Para 1

Index	Pag	Index	Pag
Forum framework	3-4	Evolution of the population and internet users	18
ECOWAS - In Figures	5	Programme of the Atlantic Business Forum	19
Monetary Integration in ECOWAS	6	Business Round	20
ECOWAS - A space of opportunities	7-8	Deadlines for expression of Interest and registration	21
Steps of Regional Integration	9	How to participate	22
Private sector ecosystem development	10	Schedule of the Events	23
Regional Project Opportunities	11-12	Sea travel time between Cape Verde and the African continent	24
Opportunities for each country of the ECOWAS	13-16	Contacts	25
Key indicators of the ECOWAS Agricultural Sector	17		



THE ATLANTIC BUSINESS FORUM

- Date of the event: 09 11 June 2021
- Duration of the Event: 3 days

- Duration of the Event. 3 days
 Place: city of Praia Santiago Island
 The final program will be adjusted according to the profile of the registered participants
 Entities involved: local authorities, Embassies, Investment agencies, Companies, National and International Financial Institutions, Local Chambers of Commerce and industry, Universities, Companies.
 Participation to the International Conference and to the relevant program, in particular:
- - » Business Round on 09 June 2021 from 08:00 to 15:30;
 - » Networking Events;
 - Presentation of Business and Partnership opportunities in each ECOWAS Country;
 Presentation of Business and Partnership opportunities with companies from different countries;
 - » Identification of business opportunities in the following sectors: commerce, industry, tourism, agriculture, logistics, agrifood and ICT:
 - » Local Chambers of Commerce and Industry.
- The Business Forum entitled «ATLANTIC BUSINESS FORUM» is structured in:
- Five (5) Business Opportunities Presentation Sessions in each ECOWAS member country;
- An ECONOMIC WORKSHOP with three thematic panels:
 - » Panel I: «BRAZIL: The Potential and the Opportunity of Technical and Entrepreneurial Cooperation» »Panel II: «PRIVATE SECTOR FINANCING IN ECOWAS»; and
 - »Panel III: «THE DEVELOPMENT OF THE DIGITAL ECONOMY IN AFRICA: The Importance of Start-Ups in Market Innovation and Youth Entrepreneurship».
- Three thematic conferences under the slogan: «CAPE VERDE A LINK WITH MARKETS OF EXCELLENCE»:
 - »Conference I: «ACCESS TO THE PREFERENTIAL ECOWAS MARKET»;
 - »Conference II: «ACCESS TO THE PREFERENTIAL UNITED STATES MARKET»; and
 - »Conference III: «ACCESS TO THE PREFERENTIAL MARKET OF THE EUROPEAN UNION».
- A Business Round, scheduled in advance, namely the day of June 9, 2021.

An Economic Workshop on the theme: «BRAZIL: The Potential and the Opportunity of Technical and Entrepreneurial Cooperation.». In each edition of the Forum, there will be a specially invited country; for the 2021 edition it's Brazil.

After the first interventions of the opening session of the Forum, on June 9, the Economic workshop will take place under the theme: «*BRAZIL*: The Potential and the Opportunity of Technical and Entrepreneurial Cooperation». The June 10 session will begin with 3 blocks of presentations. Each block will be represented by 5 member countries of *ECOWAS* and will have a duration of 2 hours, with 24 minutes allocated to each country to present business opportunities and commercial partnerships in the market respective.

A personalized service, managed via a specific web platform, will be permanently available to participants to allow access, regardless of the geographical location of the interested parties, before, during and after the event, whether it is .

The ATLANTIC BUSINESS FORUM documentation includes, in addition to this document, the packages and the conditions of participation, two other documents: a specific document related to the functioning of the BUSINESS ROUND of June 9, 2021, and a presentation of ECOWAS Market (Overview).





Cabo Verde has a privileged geographical location at the confluence of 3 continents: Europe, Africa and America. Cabo Verde is less than one (1) hour of flight from the African continent, less than three (3) hours of flight from flight from the European continent and about four (4) hours of flight from the American continent.

BUSINESS

*

Cabo Verde has legislation that accommodates companies established in free-trade zones, the development of export and re-export activities, as well as special incentives, both in terms of taxation and customs, thus enabling industries and economic activities in general to take advantage of relevant markets in which Cabo Verde is an integral part, such as *ECOWAS*, with around 400 million consumers, or even benefiting from Special Partnership Agreements with the European Union (*GSP*+) and with the United States of America (*AGOA*).

Exporting and re-exporting from Cabo Verde based on the concept of trading hub under the legislation of Cabo Verde is an opportunity that companies and industries of any country can benefit with advantage and security.



BUSINESS FORUM



ECOWAS - IN FIGURES

» Member countries
» Francophone countries
» English-speaking countries
» Portuguese speaking countries
» Currency
» Regional market
» Area
» GDP 2018
» GDP 2018
» Exports
» Bayerts
» Growth rate
3 Area
3 Are

»Integration objective in all areas:

: 2; : 8; : 400 million consumers; : 5.114.195 Km2; : 629,5 billion dollars 2018; : 80,4 billion dollars; : 137 billion dollars; : 6.1 % in 2014; : 4,2% in 2015; : 3.1% in 2018;

: Industry; : Agriculture;

: The environmentt:

: Infrastructure; : Health; : Education;

: Finances;

: The economy; : Currency.

ATLANTIC BUSINESS FORUM-

09 - 11 JUNE

2021 PRAIA SANTIAGO ISLAND

CABO VERDE

Parine 1



MONETARY INTEGRATION N THE ECOWAS SPACE

The project of the *ECOWAS* monetary integration has a great deal of fundamental interest in the context of economic and financial globalization.

It is indeed considered by Regional Authorities to be a decisive step towards an effective integration in the world economy.

The challenges are expressed in terms of growth in intra –regional trade and the construction of an attractive and stable macro economic space. 09 - 11 JUNE

2021 PRAIA SANTIAGO ISLAND CABO VERDE



Paris and

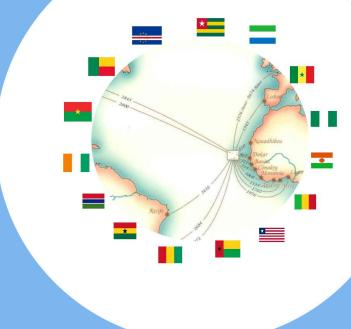
*

*

BUSINESS

RUM

BUSINESS FORUM



ECOWAS - A SPACE OF OPPORTUNITIES

- » Foundation: 28 May 1975;
- » Surface: 5,114,210 [km2];
- » No. of countries: 15;
- » Population: 387,510,869 [Est. 2019];
- » Internet users in 2000: 485,800;
- » Internet users in 2019: 187,527,756;
- » Annual trade: \$ 208.1 billion;
- » Imports: \$ 80.4 billion;
- » Exports: \$ 137 billion;
- » Fuel exports: 75%;
- » Export of cocoa and derived foods; 5%;
- » Export of Precious Stones: 3%;
- » Cotton Exports: 1%;
- » Export of Edible Fruits: 1%;
- » Rubber Exports: 1%;
- » Export of Plastics: 1%;
- » Export of Wood and Wood Products: 1%;
- » Export of Fish and seafood: 1%;

Main export destinations:

»Europe: 28%;
»European Union: 23%;
»Americas: 40%;
»Asia and Oceania: 16%;
»Near and Middle East: 0.3%;

- Main Natural Resources of ECOWAS:
- » Pozzolan;
- » Fish;
- » Titanium;

ATLANTIC BUSINESS FORUM-

- » Aluminum;
- » Diamonds;
- » Gold;
- » Wood;
- » Petroleum;
- » Natural gas;
- » Iron ore;
- » Water;
- » Forest;
- » Arable land;
- » Fauna.

ECOWAS Sectors:

»Energy: »Infrastructure; »Information and Communications Technologies; »Commerce; » Industry »Water; »Agriculture and Environment; »Health; »Telecommunication

BUSINESS Forum



ECOWAS - A SPACE OF OPPORTUNITIES

Top 50 Imported Products in ECOWAS:

- » Petroleum oils and oils obtained from bituminous minerals;
- » Crude petroleum oils, shale oils, crude materials;
- » Motor vehicles for the transport of persons;
- » Rice;
- » Food products and food preparations;
- » Vessels;
- » Telecommunication equipment;
- » Motor vehicles for the transport of goods;
- » Wheat and rye grain;
- » Construction machinery;
- » Medicines (including veterinary medicines);
- » Fresh or frozen fish;
- » Building materials;
- » Sugar, molasses and honeyl;
- » Cotton fabrics;
- » Milk and milk products;
- » Generators;
- » Motorcycles and bicycles;
- » Automobiles;
- » Machines and apparatus for private industries;
- » Hollow tubes and profiles, iron and steel fittings;
- » Rubber Tires & Inner Tubes;
- » Iron and steel bars, angles, profiles and sections;
- » Common metals;

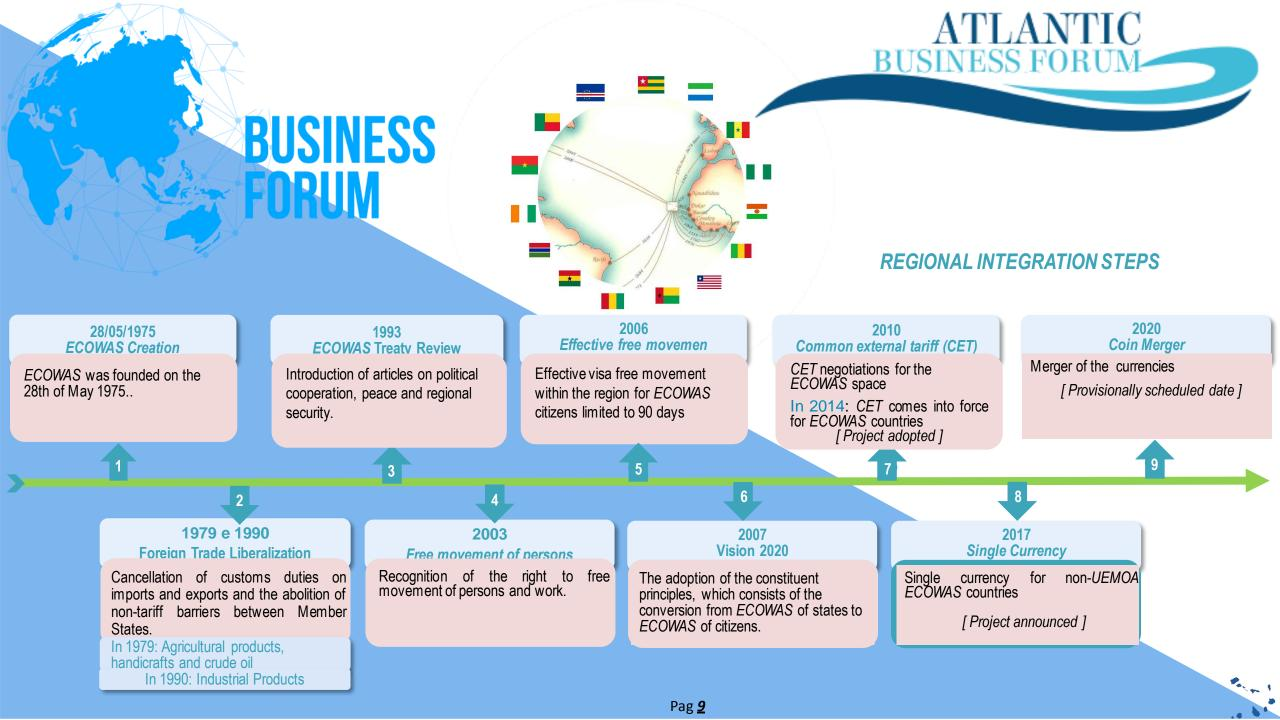
- » Vegetable fats and oils;
- » Paper and cardboard;
- » Electronic machinery and apparatus;
- » Plastic articles;

ATLANTIC BUSINESS FORUM

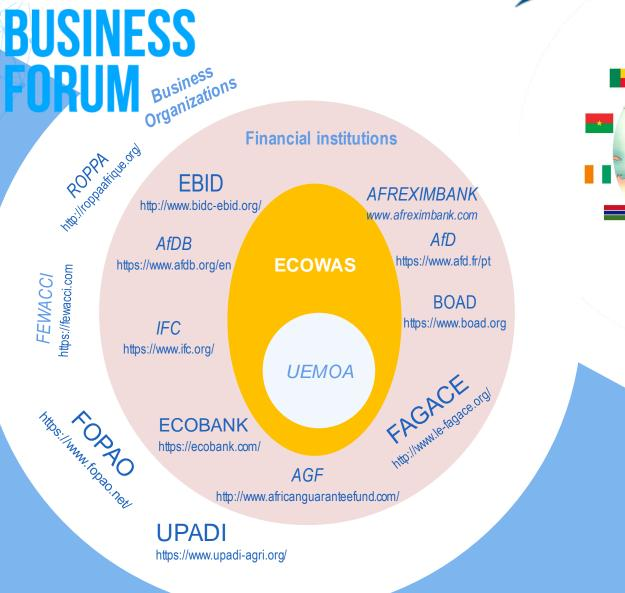
- » Vehicle parts and accessories;
- » Electricity machines and components;
- » Fertilizers;
- » Iron, steel, aluminum structures and parts;
- » Printed material;
- » Gas pumps and compressors and fans;
- » Internal combustion engines and parts;
- » Circuit board, board, panel;
- » Measurement, analysis and control apparatus;
- » Ethylene polymers in primary forms;
- » Flat rolled iron, unalloyed steel, uncoated;
- » Mechanical tools, others;
- » Insecticides and similar products for retail sale;
- » Heating and cooling equipment and parts thereof;
- » Electricity distribution equipment;
- » Aluminum;
- » Plumbing apparatus, boilers, tanks, vats;
- » Other plastics in primary forms;
- » Miscellaneous products for the chemical industries;
- » Data processing machines;
- » Furniture and parts;
- » Sheets, films, aluminum foil and plastic sheets.

Source: UNCTADStat.





DEVELOPMENT ECOSYSTEM OF PRIVATE SECTOR AND AGRI-BUSINESS IN ECOWAS SPACE



* • * 09 - 11 JUNE 2021 PRAIA SANTIAGO ISLAND **CABO VERDE**

ATLANTIC

BUSINESS FO



Para 1

Pag <u>**10</u></u>**



BUSINESS Forum



Power Transmission Corridor in West Africa

Covering

Guinea-Conakry Guinea-Bissau The Gambia Sierra Leone Liberia Cote d'Ivoire Ghana

Coastal Road linking Lagose and Nouakchott via Dakar

Covering

Coastal highway linking Lagos and Nouakchott via Dakar (4,560 km), Dakar-N'Djamena Trans-Sahelian Road (4 460 km), transnational road involving the construction of links along the above-mentioned roads or the rehabilitation of roads linking landlocked countries (Mali, Burkina Faso and Niger) with seaports.

REGIONAL PROJECTS FOR INFRASTRUCTURE DEVELOPMENT

Pag <u>11</u>

Dakar-N	liamey Multimoda	al Corridor
Senegal Mali Burkina Faso Niger	Covering	
Creation of a	Hub involving Po in West Africa	rts and Railways
	Covering	
Benin Burkina Faso Cabo Verde Cote d'Ivoire The Gambia	Gana Guinea-Conakry Guinea-Bissau Liberia Mali	Niger Nigeria Senegal Sierra Leone Togo
	Senegal Mali Burkina Faso Niger Creation of a Benin Burkina Faso Cabo Verde Cote d'Ivoire	Mali Burkina Faso Niger Creation of a Hub involving Po in West Africa Benin Burkina Faso Cabo Verde Cabo Verde Cote d'Ivoire Guinea-Conakry Guinea-Bissau Liberia

BUSINESS FORUM



ECOWAS Regional Agricultural Investment Programme (RAIP) / CAADP

REGIONAL PROJECTS FOR INFRASTRUCTURE DEVELOPMENT

ECOWAS Center for Renewable Energy and Energy Efficiency (ECREEE)

		- · · · · · · · · · · · · · · · · · · ·	
CoveringBeninGhanaNigerBurkina FasoGuinea-ConakryNigeriaCabo VerdeGuinea-BissauSenegalCote d'IvoireLiberiaSierra LeoneThe GambiaMaliTogo	Benin Burkina Faso Cabo Verde Cote d'Ivoire The Gambia	Covering Ghana Guinea-Conakry Guinea-Bissau Liberia Mali	Niger Nigeria Senegal Sierra Leone Togo
Abidjan-Lagos Corridor	Sea Transpo	ort Common to Me	ember Countries
Covering Nigeria Benin Togo Cote d'Ivoire Ghana	Benin Burkina Faso Cabo Verde Cote d'Ivoire The Gambia	Covering Ghana Guinea-Conakry Guinea-Bissau Liberia Mali	Niger Nigeria Senegal Sierra Leone Togo

West African Common Industrial Policy (WACIP)



ECOWAS COUNTRY BY COUNTRY OPPORTUNITIES

BENIN

Capital: Porto-Novo Area: 112,622 Km2 Population: 11,801,595 inhabitants Internet users: 3,801,758 Official Language: French Currency: West African *CFA* Franc (*XOF*) **Industry's input to GDP:** »Secondary sector: 14%; »Manufacturing industry: 8.3%; »Mining: 5%; »Cotton: 15%. »Industrial capacity utilization rate: 50%; **Opportunities:** » Textile industries; » Construction Materials;

» Cement;

» Agribusiness;

» Mining industry;

» Energy;

» Tourism.

BURKINA FASO

Capital : Ouagadougou Area: 274,200 Km2 Population: 20,321,560 inhabitants Internet users: 3,704,265 Official Language: French Currency: West African CFA Franc (XOF) Industry's input to GDP: » Secondary sector: 18%; » Manufacturing industry: 9%; » Mining: 5%; » Cotton: 15%. » Indurial capacity utilization rate: 60% **Opportunities:** » Cotton; » Drinks: » Agroindustry; » Soap; » Cigarettes; » Textiles: » Gold . Pag <u>13</u>



Capital: Praia Area: 4.033 Km2 Population: 560,349 inhabitants Internet users: 352,120 Official Language: Portuguese Currency: Cape Verdean Escudo (*ECV*) Industry's input to GDP: »Secondary sector: 18%; »Manufacturing industry: 12%; »Mining: 4%; »Industrial capacity utilization rate: 50%; **Opportunities**: »Tourism; » Renewable energy; » Economy of the sea; » ICTs: » Creative Industry; » Public-Private Partnership (PPP).

COTE D'IVOIRE

Capital : Yamoussoukro Area: 322,463 Km2 Population: 25,531,083 inhabitants Internet users: 11,953,653 Official Language: French Currency: West African CFA Franc (XOF) Industry's input to GDP: » Secondary sector: 22%; » Manufacturing industry: 18%; » BPT and Mining: 4%; » Indurial capacity utilization rate: 80%. **Opportunities**: » Agriculture; » Oil industry; » Mining industry; » Textile industry; » Food industry; » Construction Materials; » Tourism.

Para 1

......



ECOWAS COUNTRY BY COUNTRY OPPORTUNITIES THE GAMBIA

- Capital: Banjul Area: 10,689 Km2 Population: 2,228,075 inhabitants Internet users: 442,050 Official Language: English Currency: Dalasi (*GMD*) **Industry's input to GDP:** » Secondary sector: 9%; » Manufacturing industry: 4%; » Mining: 2%; » Energy and BPT: 2.3%.
- » Industrial capacity utilization rate: 40%;
- Opportunities:
- » Agriculture;
- » Metallurgy;
- » Aerospace Industry;
 » Aeronautical industry;
- » Aeronautical Inc » Aquaculture;
- » Mining industry;
- » Energy;
- » Tourism.

★ GHANA

Capital: Accra Area: 238,535 Km2 Population: 30,096,970 inhabitants Internet users: 11,737,818 Official Language: English Currency: Ghanaian Cedi (GHC) (GHS) Industry's input to GDP: » Secondary sector: 23.4%; » Manufacturing industry: 8.3%; » Mining: 7%; » Energy: 4.2%. » BPT: 4%. » Industrial capacity utilization rate: 90%; **Opportunities:** » Agriculture; » Textile industry; » Food industry; » Health: » Horticulture; » Mining industry; » Oil industry; » Cement: » Tourism. Pag <u>14</u>

GUINEA- CONAKRI

Capital: Conakri Area: 245.836 Km2 Population: 13,398,180 inhabitants Internet users: 2,411,672 Official Language: French Currency: Guinea Franc (*GNF*) Industry's input to GDP: »Secondary sector: 31%; » Manufacturing industry: 4%; » Mining: 17%; » Energy: 1%. » BPT: 9%. » Industrial capacity utilization rate: 40%; **Opportunities**: » Agriculture; » Health; » Mining industry; » Oil industry; » Telecommunications: » Tourism.

GUINEA-BISSAU

Capital: Bissau Area: 36.125 Km2 Population: 1,953,723 inhabitants Internet users: 150,000 Official Language: Portuguese Currency: West African CFA Franc (XOF) Industry's input to GDP: » Secondary sector: 10%; » Manufacturing industry: 5%; » Mining: 1.1%; » Energy: 1.9%. » BPT: 2%. » Industrial capacity utilization rate: 30%; **Opportunities:** » Agriculture; » Energy; » Industry; » Fishing; » Public Works; » Construction Materials; » Tourism.

Parine 1

10 61



ECOWAS COUNTRY BY COUNTRY **OPPORTUNITIES**

LIBERIA

Capital: Monrovia Area: 111,369 Km2 Population: 4,977,720 inhabitants Internet users: 4,028,418 Official Language: English Currency: Liberian Dollar (LRD) Industry's input to GDP: » Secondary sector: 10%; » Manufacturing industry: 5%; » Mining: 1%; » Energy: 1%. » BPT: 5%. » Industrial capacity utilization rate: 30%. **Opportunities**: » Agribusiness: » Mining industry; » Oil industry; »Tourism; » Financial services.

MALI

Capital : Bamako Area: 1,240,192 Km2 Population: 19,689,140 inhabitants Internet users: 12,480,176 Official Language: French Currency: West African CFA Franc (XOF) Industry's input to GDP: » Secondary sector: 20%; » Manufacturing industry: 6.5%; » Mining: 10%; » Energy: 1.5%. » BPT: 2%. » Industrial capacity utilization rate: 60%. **Opportunities:** » Agro food; » Mining industry; » Telecommunications: » Production of energy; » Urbanization; » Technical graduation.

NIGER •

Capital: Niamey Area: 1,267,000 Km2 Population: 23,176,691 inhabitants Internet users: 2,368,658 Official Language: French Currency: West African CFA Franc (XOF) Industry's input to GDP: » Secondary sector: 16%; » Manufacturing industry: 5.5%; » Mining: 9%; » Energy: 1.5%. » Industrial capacity utilization rate: 50%. **Opportunities**: » Agriculture; » Health: » Mining industry; » Oil industry; » Food industry; » Tourism. NIGERIA Capital : Abuja

Area: 923.768 Km2 Population: 200,962,417 inhabitants Internet users: 122.292.079 Official Language: English Motto: Naira Industry's input to GDP: » Secondary sector: 40%; » Manufacturing industry: 6%; » Mining: 10%; » Energy: 20%. » BPT: 4%. » Industrial capacity utilization rate: 50%. **Opportunities:** » Agriculture; » Oil industry; » Agro food; » Materials industry; » Real estate; » Financial service: » Infrastructures



Pag <u>15</u>



ECOWAS COUNTRY BY COUNTRY OPPORTUNITIES

★ SENEGAL

Capital: Dakar Area: 196,712 Km2 Population: 16,743,859 inhabitants Internet users: 9,749,527 Official Language: French Currency: West African *CFA* Franc (*XOF*) **Industry's input to GDP:** » Secondary sector: 22%;

- » Manufacturing industry: 15%;
- » Mining: 1%;
- » Energy: 2%;
- » BPT: 4%;
- » Industrial capacity utilization rate: 80%.
- **Opportunities:**
- » Agribusiness;
- » Mining industry;
- » Oil industry;
- » Tourism;
- » Telecommunications;
- » Construction Materials.

SIERRA LEONE

Capital : Freetown Area: 71,740 Km2 Population: 7,883,123 inhabitants Internet users: 1,043,725 Official Language: English Currency: Leone (SLL) Industry's input to GDP: » Secondary sector: 9.6%; » Manufacturing industry: 5.2%; » Mining: 2.2%; » Energy: 0.2%; » BPT: 2%; » Industrial capacity utilization rate: 30%. **Opportunities:** » Agriculture: » Mining industry; » Oil industry;

- » Textile industry;
- » Energy;
- » Financial services.

Pag <u>16</u>

TOGO

Capital: Lomé Area: 56,785 Km2 Population: 8,186,384 inhabitants Internet users: 1,011,837 Official Language: French Currency: West African CFA Franc (XOF) Industry's input to GDP: » Secondary sector: 17%; » Manufacturing industry: 8%; » Mining: 4%; » Energy: 2.8%; » BPT: 2.2%: » Industrial capacity utilization rate: 50%. **Opportunities**: » Phosphate Mining; » Agroindustry: » Cement: » Crafts: » Textiles; » Drinks.

REGIONAL PROJECTS

Ser. 1

Opportunities:

- » Food industry;
- » Agro-chemical industry;
- » Agricultural machinery;
- » Building materials industry;
- » Communications industry;
- » Electronics;
- » Pharmaceutical industry.;
- » Steel industry;
- » Car building industry;
- » Car accessories industry.



*	COUNTRY	Area	Value Added Agriculture
		[km2]	(%)
A STATE OF	Benin	114 763	33,7
any any	Burkina Faso	274 200	33,8
	Cabo Verde	4 033	9,6
Nouadhibou	Cote d'Ivoire	322 463	24,1
Venare Manda	The Gambia	10 689	25,7
100 10 10 10 10 10 10 10 10 10 10 10 10	Ghana	238 535	35,0
Recije	Guinea-Conakry	245 836	21,8
* *	Guinea-Bissau	36 125	55,0
	Liberia	111 369	
	Mali	1 240 192	37,4
	Niger	1 267 000	39,3
	Nigeria	923 768	37,2
	Senegal	196 712	16,6
	Sierra Leone	71 740	49,4
	Тодо	56 785	38,6

KEY INDICATORS OF THE ECOWAS AGRICULTURAL SECTOR

COUNTRY	Area	Value Added Agriculture	Cereal yield	fertilizer per ha	Food in total imports	Agricultural production per capita	Rural population
	[km2]	(%)		Kg	(%)	Kg	[%]
Benin	114 763	33,7	1157	4,3	25,1	148	59,9
Burkina Faso	274 200	33,8	1006	9,9	17,4	241	81,6
Cabo Verde	4 033	9,6	329		29,6	21	42,7
Cote d'Ivoire	322 463	24,1	1757	23,6	19,3	76	53,2
The Gambia	10 689	25,7	1434	7,8	35,7	145	46,3
Ghana	238 535	35,0	1489	9,8	15,5	95	52,2
Guinea-Conakry	245 836	21,8	1342	1	20,2	254	66,9
Guinea-Bissau	36 125	55,0	1180	12,9	50,8	139	70,3
Liberia	111 369		1140	0,4		56	42
Mali	1 240 192	37,4	415	6	15,1	283	69,4
Niger	1 267 000	39,3	1383	7	29,8	275	83,6
Nigeria	923 768	37,2	981		16,3	171	53,8
Senegal	196 712	16,6	1193	5,6	25,7	115	58,3
Sierra Leone	71 740	49,4	1141	7,8	27,6	129	63,1
Тодо	56 785	38,6	1247	11,4	18	161	60,1
ECOWAS	5 114 210	35,3	1 247,0	7,8	17,7	169,0	58,4
Sub-Saharan Africa		15,8	1 203,0	11,4	11,7	138,0	65,0
South Asia		19,9	2 548,0	133,3	7,3	218,0	71,3
World		3,1	3 307,0	117	7,1	347,0	51,4

Same 1

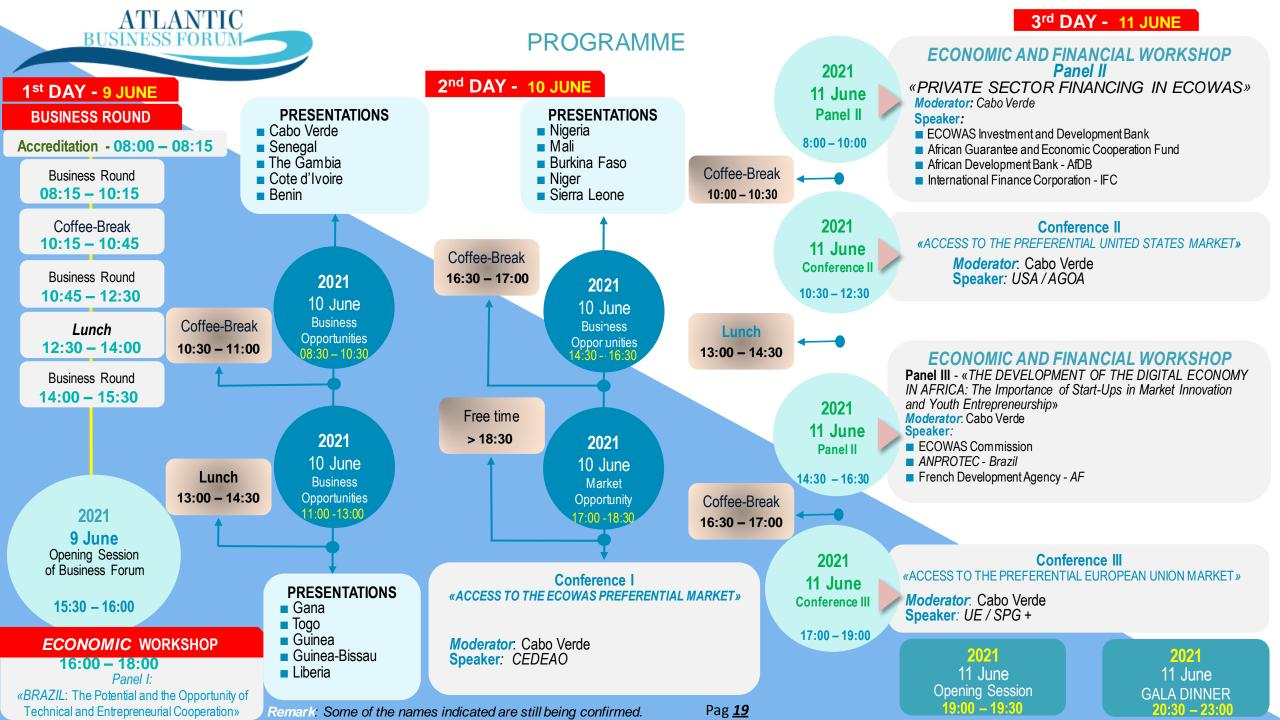


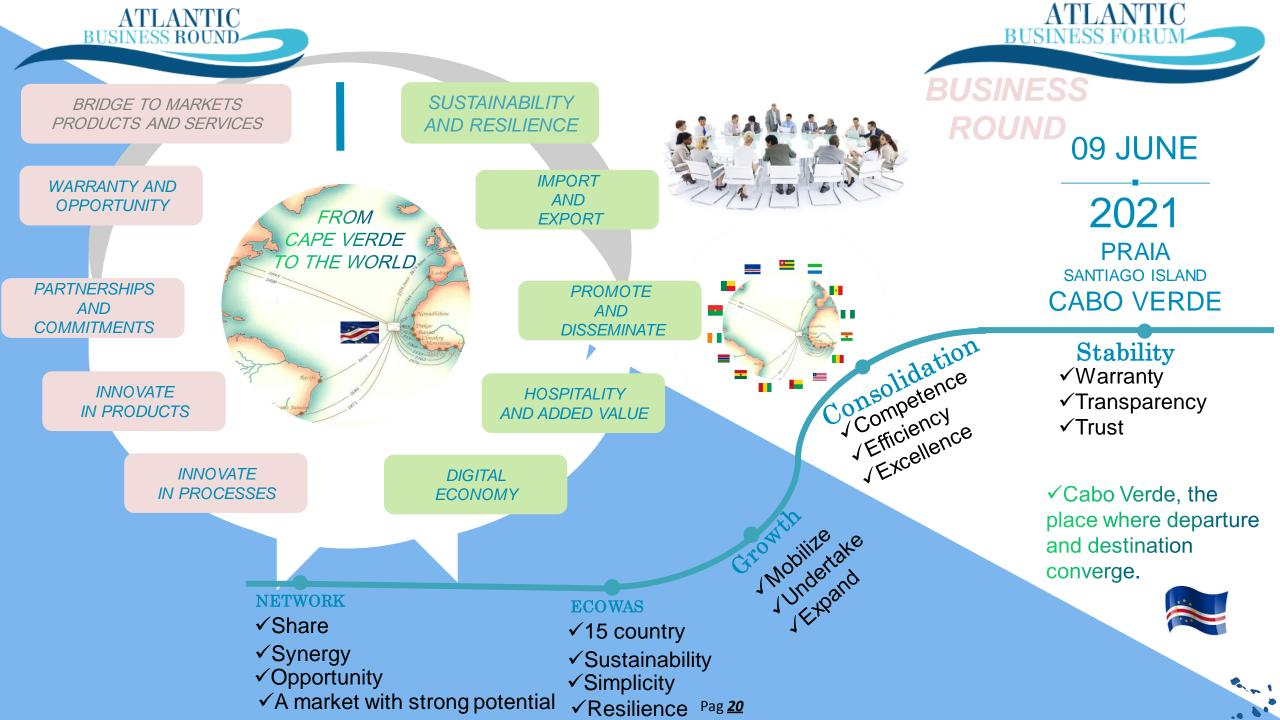


COUNTRY		Curface	Deputation	Internet	Lucoro	Internet	Internet	GNI
		Surface	Population	Internet	lusers	penetration	Growth rate (%)	[per capita]
		[km2]	[2019]	31/Dec/00	30/Jun/19	[% of population]	2000 - 2019	30/Jun/17
Benin		114 763	11 801 595	15 000	3 801 758	-)		\$2 260
Burkina Fas	0	274 200	20 321 560	10 000	3 704 265	18,2%	36943%	\$1 810
Cabo Verde		4 033	560 349	8 000	352 120	62,8%	4302%	\$6 570
Cote d'Ivoire	;	322 463	25 531 083	40 000	11 953 653	46,8%	29784%	\$3 820
The Gambi	a	10 689	2 228 075	4 000	442 050	19,8%	10951%	\$483
Ghana		238 535	30 096 970	30 000	11 737 818	39,0%	39026%	\$1 641
Guinea-Con	akry	245 836	13 398 180	8 000	2 411 672	18,0%	30046%	\$825
Guinea-Biss	au	36 125	1 953 723	1 500	150 000	7,7%	9900%	\$723
Liberia		111 369	4 977 720	500	4 028 418	80,9%	805584%	\$456
Mali		1 240 192	19 689 140	18 800	12 480 176	63,4%	66284%	\$2 160
Niger		1 267 000	23 176 691	5 000	2 368 658	10,2%	47273%	\$378
Nigeria		923 768	200 962 417	200 000	122 292 079	60,9%	61046%	\$2 100
Senegal		196 712	16 743 859	40 000	9 749 527	58,2%	24274%	\$2 620
Serra Leone)	71 740	7 883 123	5 000	1 043 725	13,2%	20775%	\$1 480
Togo		56 785	8 186 384	100 000	1 011 837	12,4%	912%	\$1 620
TOTAL ECO	OWAS	5 114 210	387 510 869	485 800	187 527 756	48,4%	38502%	Valor médio
TOTAL AFF		30 370 000	1 320 038 716	4 514 400	521 614 944	39,5%	8,503.1 %	\$1 930

Para 1

EVOLUTION OF POPULATION AND INTERNET USERS IN ECOWAS

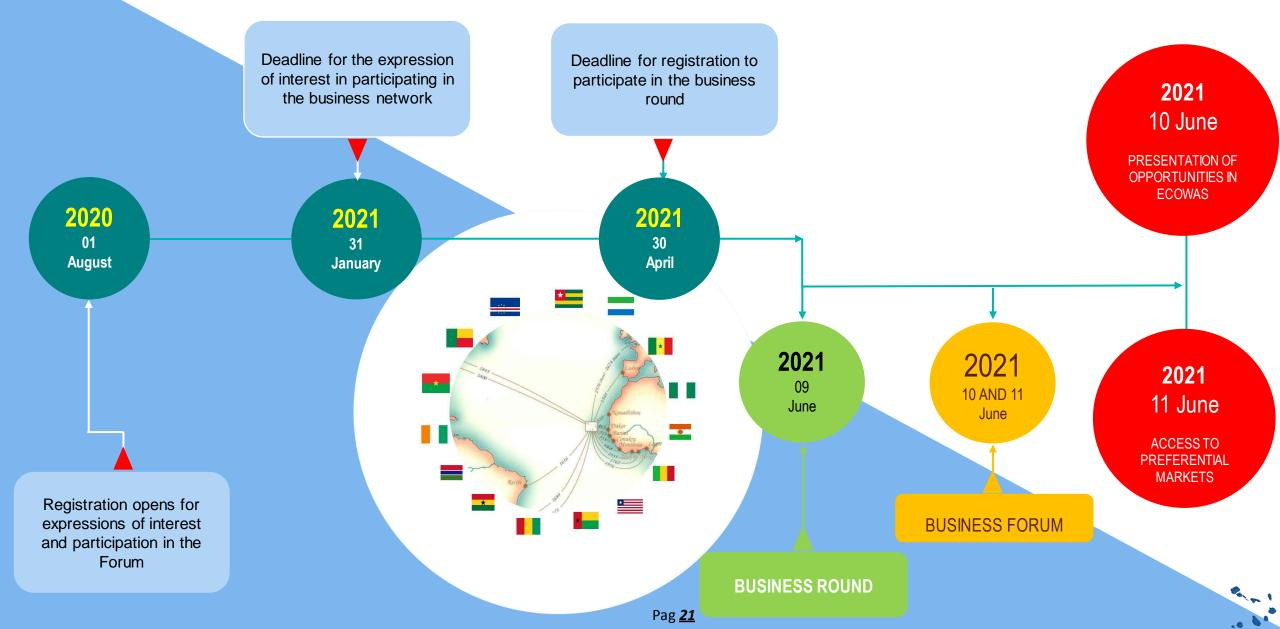




DEADLINES FOR EXPRESSION OF INTEREST AND REGISTRATION

ATLANTIC BUSINESS ROUND-





HOW TO PARTICIPATE

*

All interested parties are invited to participate to the Business Forum on the theme: «Business Opportunities and Business Partnerships in the *ECOWAS* Space».

To participate in the Forum you need to register in advance, which can be done in one of the following ways

1. Online registration through the platform www.atlanticbusinessforum.com; or

2. Submission of a duly completed registration form that can be downloaded from the said platform.

For registration purposes, all instructions included in both the Event Regulations and the registration form should be strictly followed.

09 - 11 JUNE 2021 PRAIA

SANTIAGO ISLAND



EVENTS AGENDA



..

INTERNATIONAL CONFERENCE

07 to 09 JUNE 2021

Application of Basalt Powder in Agriculture and Basalt Fiber in Industry

07 June 2021

ACCREDITATION: From 7:00

- 08:00 08:30
 Opening Ceremony

 08:30 10:15
 Conference I:

 10:15 10:45
 Coffee Break

 10:45 12:30
 Conference II:

 12:30 14:00
 Lunch

 14:00 15:45
 Conference III:

 15:45 16:15
 Coffee Break
- 16:15 18:00 Conference IV:

20:00 - 22:30 Welcome Reception

08 June 2021

ACCREDITATION: from 7:00

 08:30-10:15
 Panel I:

 10:15-10:45
 Coffee Break

 10:45-12:30
 Panel II:

 12:30-14:00
 Lunch

 14:00-15:45
 Panel III:

 15:45-16:15
 Coffee Break

 16:15-18:00
 Conference V:

INTERNATIONAL CONFERENCE

09 JUNE 2021

Application of Basalt Powder in Agriculture and Basalt Fiber in Industry

09 June 2021

ACCREDITATION: From 7:00

- 08:30 10:15 Conference VI
- 10:15 10:45 Coffee Break
- 10:45 12:30 Conference VII
- 12:30 14:00 Lunch
- 14:00 16:00 Panel IV

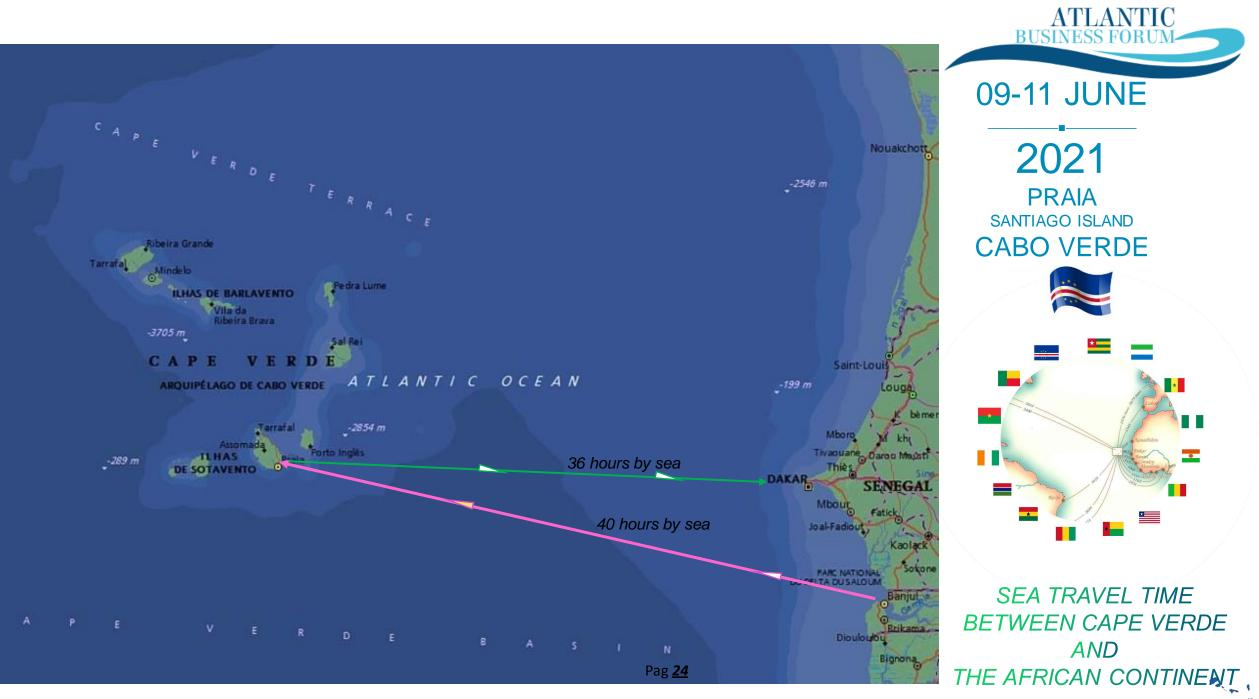
- 16:00 16:30 Closing Session
- 20:30 23:00 Welcome Dinner «THE FLAVORS OF ECOWAS»

ATLANTIC BUSINESS FORUM

09 - 11 JUNE 2021

08:00		08:15	ACCREDITATION OF BUSINESS ROUND
08:15		12:30	BUSINESS ROUND
12:30		14:00	LUNCH
15:30		18:00	Panel I: «BRAZIL: The Potential and the Opportunity of Technical and Entrepreneurial Cooperation»
			10 JUNE 2021
ACCRE	DI	TATION	: From 7:00
08:00	-	08:30	Opening Ceremony
08:30	-	10:30	Presentation of Opportunities in ECOWAS
10:30	-	11:00	Coffee Break
11:00	-	13:00	Presentation of Opportunities in ECOWAS
13:00	-	14:30	Lunch
14:30	-	16:30	Presentation of Opportunities in ECOWAS
16:30	-	17:00	Coffee Break
17:00	-	18:30	Conference 1 - ACCESS TO THE ECOWAS PREFERENTIAL MARKET
>18:30	=	Free tin	ne
			11 JUNE 2021
ACCRÉ	DI	TATION	<i>:</i> à partir de 7:00
08:00	-	10:00	Panel II - PRIVATE SECTOR FINANCING IN ECOWAS
10:00	-	10:30	Coffee Break
10:30	-	12:30	Panel III - THE DEVELOPMENT OF THE DIGITAL ECONOMY IN AFRICA
12:30	-	14:00	Lunch
14:00	-	16:00	Conference II - ACCESS TO THE PREFERENTIAL UNITED STATES MARKET
16:00	-	16:30	Coffee Break
16:30	-	18:30	Conference III -ACCESS TO THE PREFERENTIAL EUROPEAN UNION MARKET
18:30	-	19:00	Closing Session of the Business Forum

20.20 22.00 CALA DININED







Carp 1